



ENVIRONMENTAL PRODUCT DECLARATION

IN ACCORDANCE WITH EN 15804+A2 & ISO 14025 / ISO 21930

wood plastic composite (wpc) product woodpanelwalls



Programme: The International EPD® System, www.environdec.com

Programme operator: EPD International AB

EPD registration number: S-P-06047

Publication date: 2023-06-28

Valid until: 2028-06-20

Geographical scope: China

An EPD should provide current information and may be updated if conditions change. The stated validity is therefore subject to the continued registration and publication at www.environdec.com.









woodpanelwalls

PRODUCT IDENTIFICATION

Product name	Wood plastic composite (WPC) product
Additional label(s)	N/A
Product number / reference	None
Place(s) of production	China
CPC code	36910 Floor coverings of plastics, in rolls or in the form of tiles; wall or ceiling coverings of plastics



EPD INFORMATION

The EPD owner has the sole ownership, liability, and responsibility for the EPD. Construction products EPDs may not be comparable if they do not comply with EN 15804 and if they are not compared in a building context.

EPD program operator	The International EPD System
EPD standards	This EPD is in accordance with EN 15804:2012 +A2:2019/AC:2021 and ISO 14025:2010 standards.
Product category rules	The CEN standard EN 15804 serves as the core PCR. In addition, Int'l EPD System PCR 2019:14 Construction products, version 1.2.5 (01.11.2022) is used.
EPD author	Shuting Fan, Intertek
EPD verification	Independent verification of this EPD and data, according to ISO 14025: ☐ Internal certification ☑ External verification
Verification date	2023-06-20
EPD verifier	Elisabet Amat, GREENIZE
EPD number	S-P-06047
ECO Platform nr.	-
Publishing date	2023-06-28
EPD valid until	2028-06-20







PRODUCT INFORMATION

PRODUCT DESCRIPTION

Wood Plastic Composites (WPC) refers to a new type of composite material made from polyethylene (PE/HDPE) instead of conventional resin adhesives, mixed with a certain proportion of wood powder, and other additives, and then produced through plastic processing processes such as extrusion, moulding, and injection moulding.(30%PE/HDPE +60%WOOD POWDER+10%ADDITIVES)

PRODUCT APPLICATION

WPC products mainly focus on outdoor usage: such as WPC DECKING/WPC FENCING/WPC CLADDING/WPC RAILING/WPC PLANTER/WPC GARDEN SHEDS

PHYSICAL PROPERTIES

WPC CLADDING:147.5X25mm

PRODUCT STANDARDS

GB/T 24508-2020, LY/T 3274-2021, ISO 9001:2015, ISO 14001:2015, ISO 45001:2018, GB/T 29490-2013

TECHNICAL SPECIFICATIONS OF THE PRODUCT

Testing items	Classic wpc products	Deep embossed products	Co-extrusion products
Tensile Strength	18.8 MPA	23.6 MPA	30.2MPA
Flexural propert ies	Max Load : 3898 N	Max Load : 4706N	Max Load : 4075 N
Boiling test	Water absorption 2.2%	Water absorption 1.47%	Water absorption 1.3%
Linear thermal expansion coeff icient	4.5x10 ⁻⁵ /K	4.2x10 ⁻⁵ /K	3.5 x10 ⁻⁵ /K
Water Absorpti on	5.3%	3.6%	1.3 %
Average density	1.35 (g/cm³)	1.35 (g/cm³)	1.27 (g/cm³)
Moisture content	≤0.1%	≤0.1%	≤0.1%
Reaction to fire class	Class D	Class D	Class D

ADDITIONAL TECHNICAL INFORMATION

Further information can be found at www.china-wpc.com.







PRODUCT RAW MATERIAL AND PACKAGING COMPOSITION

Product and Packaging Material	Weight,	Post- consumer %	Renewable %	Country Region of origin
WOOD POWDER	0.60	0	100	China
PE/HDPE	0.30	100	0	China
ADDITIVES	0.10	0	0	China
Wood pallet	0.2962	0	100	China
Packaging film	0.00287	0	0	China
Polyethylene foamed	0.00022	0	0	China
TOTAL product weight	1	30	60	China
TOTAL packaging weight	0.29929	0	98	China

SUBSTANCES, REACH - VERY HIGH CONCERN

The product does not contain any REACH SVHC substances in amounts greater than 0,1 % (1000 ppm).





WOOD PANEL WALL USA

PRODUCT LIFE-CYCLE

MANUFACTURING AND PACKAGING (A1-A3)

The environmental impacts considered for the product stage cover the manufacturing of raw materials used in the production as well as packaging materials and other ancillary materials. Also, fuels used by machines, and handling of waste formed in the production processes at the manufacturing facilities are included in this stage. The study also considers the material losses occurring during the manufacturing processes.

The product stage of the Wood-polymer composite (WPC) products is divided into 3 modules: A1 "Raw material and supply", A2 "Transport to the manufacturer" and A3 "Manufacturer". The aggregation of the modules A1, A2 and A3 is a possibility considered by the EN 15804 standard. This rule is applied in this EPD.

A1 Raw material supply takes into account the extraction and processing of all raw materials and energy which occur upstream to the studied manufacturing process. Specifically, WPC raw material supply covers sourcing of wood fibre, HDPE and other additives. Electricity and Heating is taken account for at least country specific mix.

A2 Transport to the manufacturer. The raw materials are transported to the manufacturing site.

In our case, the modelling includes leg 1 lorry (average values) of each raw material.

A3 Manufacturing. Manufacturing covers all processes linked to production, including: Mixing of all raw materials (including wood fibre, PE and additives); pelletizing; co-extrusion moulding; water cooling; polishing and cutting process. Then products are packaged.

The environmental profile of these energy carriers (State Grid and Heat Corporation) is modelled for local conditions.

Packaging-related flows in the production process are included in the manufacturing module, i.e. packaging film, wood pallet and Polyethylene foam. Apart from production of packaging material, the supply and transport of packaging material are also considered in the LCA model.

TRANSPORT AND INSTALLATION (A4-A5)

Transportation impacts occurred from final products delivery to construction site (A4) cover fuel direct exhaust emissions, environmental impacts of fuel production, as well as related infrastructure emissions.

The construction process is divided into 2 modules: A4 "Transport to the building site" and A5 "Installation in the building.

A4 Transport to the building site. This module includes transport from the production gate to the building site. Transport is calculated on the basis of a scenario with the parameters described. The average transportation distance from production plant to building site is assumed as 500 km transported by lorry and 10000 nautical mile transported by ship.

A5:1 Installation in the building. occur in this stage. This module includes product installation losses and energy consumption during the installation of product, i.e. the additional production processes to compensate the loss. And the waste processing which occur in this stage. For WPC products,







there is no energy consumption because of only assembling with a cordless screwdriver. As a general figure the time to install 1kg WPC is considered to be 30 minutes. During this time the installer is considered to use screwdriver appliances for about 10% of this time which in this case results in 3 minutes. A cordless screwdriver is considered to have a power of 0.07 kW. Therefore, in 3 minutes it will consume a total energy of 0.07*3/60 = 0.004kWh, per declare product. In this context it is a negligible contribution and will not be part of the LCA calculation (lower than 1% of the total energy consumption).

In installation, the fasteners are considered as 0.002 kg/declare unit. It is lower than 1% of mass input, So considered to be cut-off flow.

The packaging waste includes packaging plastic, wood pallet and polyethylene foamed in A5.

The end of life of packaging are considered as: Wood: recycling 31.9%, landfill 19%, incineration 49.1%. Plastic: recycling 37.6%, landfill 19%, incineration 43.4% followed EU 27 waste management scenario. The product losses during the installation and construction activities estimated as 5%.

The share of product lost during the installation and construction activities as 5%. It means the waste of products during the implementation, the additional production processes to compensate the loss processing which occur in this stage.

For data sets in this study, the allocation of the inputs is generally carried out via the mass. The consumption and transportation of raw materials was allocated by mass ratio.

During the production process, there is no other by-products produced from the production line. Hence there is no occasion that requires allocation for processes.

For energy and water and waste production is allocated equally among all products through mass allocation.

PRODUCT USE AND MAINTENANCE (B1-B7)

This EPD does not cover the use phase.

Air, soil, and water impacts during the use phase have not been studied.

PRODUCT END OF LIFE (C1-C4, D)

The end-of life stage is divided into 4 modules: C1 "De-construction, demolition", C2 "Transport to waste processing", C3 "Waste processing for reuse, recovery and/or recycling", C4 "Disposal".

- C1, De-construction, demolition. For WPCs, there is no energy consumption considered because of assembling with a cordless screwdriver. Consumption of energy and natural resources in demolition process assumed to be negligible.
- C2, Transport to waste processing. It is estimated that there is no mass loss during the use of the product, therefore the end-of-life product is assumed that it has the same weight with the declared product. All of the end-of-life product is assumed to be transported as separate construction waste to the closest facilities. Transportation distance to the closest disposal area is estimated as 100 km and the transportation method is lorry which is the most common.
- C3, Waste processing for reuse, recovery and/or recycling. It is assumed that 100% of products are collected at demolition site. Losses in the sorting process are assumed to be very small and not considered in the assessment.
- C4, Disposal. There is no waste to landfill disposal considered





Since there is not a readily available waste management scenario to follow in EU 27 waste management scenario, now 90% of the waste product will be recycled, for the rest 10% of waste product, incineration was considered in LCA modelling.

Waste WPC products can be melted and recycled through granulating and extrusion to make new WPC products. D, Reuse/recovery/recycling potential.



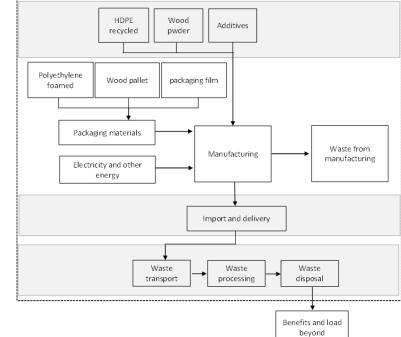
MANUFACTURING PROCESS

Sourcing & extraction of raw materials (A1-A2)

Manufacturing (A3)

Delivery and Installation (A4-A5)

End of life (C1-C4)







LIFE-CYCLE ASSESSMENT

LIFE-CYCLE ASSESSMENT INFORMATION

Period for data 2021

DECLARED AND FUNCTIONAL UNIT

Declared unit	1 kg
Mass per declared unit	1 kg
Functional unit	-
Reference service life	10 years

BIOGENIC CARBON CONTENT

Product's biogenic carbon content at the factory gate

Biogenic carbon content in product, kg C	0.04
Biogenic carbon content in packaging, kg C	0.13

SYSTEM BOUNDARY

This EPD covers the cradle to gate with options scope with the following modules; A1 (Raw material supply), A2 (Transport) and A3 (Manufacturing), A4 (Transport), A5 (Assembly) as well as C1 (Deconstruction), C2 (Transport at end-of-life), C3 (Waste processing) and C4 (Disposal). In addition, module D - benefits and loads beyond the system boundary is included.



Pro	oduct st	age		embl age			l	Jse stag	ge			En	d of I	ife st	age	S	Beyond the system boundarie				
A1	A2	A3	A4	A5	B1	B2	В3	B4	B5	В6	В7	C1	C2	C3	C4	D	D	D			
х	х	х	х	х	MN D	MN D	MN D	MN D	MN D	MN D	MN D	х	х	х	х	х	х	х			
Geogr	raphy , b	y two-l	etter	ISO cc	ountry	code or	regior	s. The	Interna	ational I	EPD Sy	stem	only.								
Chin a	Chin a	Chin a	EU	EU	-	-	-	-	-	-	-	EU	EU	EU	EU		EU				
Raw materials	Transport	Manufacturing	Transport	Assembly	Use	Maintenance	Repair	Replacement	Refurbishment	Operational energy use	Operational water use	Deconstr./demol.	Transport	Waste processing	Disposal	Reuse	Recovery	Recycling			

Modules not declared = MND. Modules not relevant = MNR.

CUT-OFF CRITERIA

The study does not exclude any modules or processes which are stated mandatory in the EN 15804:2012 +A2:2019/AC:2021 and the applied PCR. The study does not exclude any hazardous materials or substances.

The study includes all major raw material and energy consumption. All inputs and outputs of the unit processes, for which data is available for, are included in the calculation. There is no neglected unit process more than 1% of total mass or energy flows. The module specific total neglected input and output flows also do not exceed 5% of energy usage or mass.







ALLOCATION, ESTIMATES AND ASSUMPTIONS

Allocation is required if some material, energy, and waste data cannot be measured separately for the product under investigation.

In this study, as per EN 15804, allocation is conducted in the following order:

- 1. Allocation should be avoided.
- 2. Allocation should be based on physical properties (e.g. mass, volume) when the difference in revenue is small.
- 3. Allocation should be based on economic values.

Allocation used in Ecoinvent 3.6 environmental data sources follows the methodology 'allocation, cut-off by classification'. This methodology is in line with the requirements of the EN 15804 -standard.

For data sets in this study, the allocation of the inputs is generally carried out via the mass. The consumption and transportation of raw materials was allocated by mass ratio.

During the production process, there is no other by-products produced from the production line. Hence there is no occasion that requires allocation for processes.

For this project, there is only one production site. So, there is no allocation among plants. For incoming energy, water, and waste which support production allocation equally among all product through mass allocation data for year 2021.

AVERAGES AND VARIABILITY

The International EPD System additional data requirements

Data specificity and GWP-GHG variability for GWP-GHG for A1-A3.

Supply-chain specific data for GWP-GHG	>90%
Variation in GWP-GHG between products	N/A
Variation in GWP-GHG between sites	N/A

The results are for one EPD product for one manufacturing site. Variation in GWP-GHG between products and Variation in GWP-GHG between sites are not considered.







ENVIRONMENTAL IMPACT DATA

Note: additional environmental impact data may be presented in annexes.

CORE ENVIRONMENTAL IMPACT INDICATORS - EN 15804+A2, PEF

Impact category	Unit	A1	A2	A3	A1-A3	A4	A5	B1	B2	В3	B4	B5	В6	B7	C1	C2	C3	C4	D
GWP – total	kg CO ₂ e	3,55E - 1	3,8E - 2	9,61E - 2	4,9E - 1	2,77E - 1	5,4E - 1	MND	0E0	9,1E - 3	1,43E - 1	0E0	3,84E - 2						
GWP – fossil	kg CO₂e	4,89E - 1	3,8E - 2	5,84E - 1	1,11E0	2,79E - 1	8,19E - 2	MND	0E0	9,09E - 3	6,79E - 2	0E0	- 1,48E - 1						
GWP – biogenic	kg CO ₂ e	- 1,34E - 1	3,41E - 6	- 4,88E - 1	- 6,22E - 1	- 2,38E - 5	4,89E - 1	MND	0E0	6,6E - 6	1,34E - 1	0E0	1,87E - 1						
GWP – LULUC	kg CO₂e	4,57E - 4	1,36E - 5	3,02E - 4	7,72E - 4	1,68E - 4	5,21E - 5	MND	0E0	2,74E - 6	3,1E - 5	0E0	- 3,68E - 4						
Ozone depletion pot.	kg CFC ₋₁₁ e	7,65E - 8	8,58E - 9	1,32E - 8	9,83E - 8	5,81E - 8	9,06E - 9	MND	0E0	2,14E - 9	9,23E - 10	0E0	- 1,02E - 8						
Acidification potential	mol H⁺e	2,06E - 3	1,58E - 4	5,64E - 3	7,86E - 3	7,41E - 3	8,18E - 4	MND	0E0	3,82E - 5	1,11E - 4	0E0	- 1,12E - 3						
EP-freshwater ²⁾	kg Pe	1,58E - 5	3,49E - 7	3,61E - 5	5,23E - 5	1,47E - 6	2,85E - 6	MND	0E0	7,39E - 8	8,69E - 7	0E0	- 1,01E - 5						
EP-marine	kg Ne	3,66E - 4	4,64E - 5	7,92E - 4	1,2E - 3	1,83E - 3	1,74E - 4	MND	0E0	1,15E - 5	2,77E - 5	0E0	- 1,41E - 4						
EP-terrestrial	mol Ne	3,97E - 3	5,13E - 4	8,71E - 3	1,32E - 2	2,04E - 2	1,89E - 3	MND	0E0	1,27E - 4	2,98E - 4	0E0	- 1,65E - 3						
POCP ("smog")	kg NMVOCe	1,31E - 3	1,62E - 4	2,85E - 3	4,32E - 3	5,33E - 3	5,42E - 4	MND	0E0	4,08E - 5	7,76E - 5	0E0	- 5,17E - 4						
ADP-minerals & metals	kg Sbe	6,56E - 6	8,94E - 7	2,32E - 6	9,78E - 6	2,64E - 6	7,23E - 7	MND	0E0	1,55E - 7	9,68E - 8	0E0	- 4,74E - 7						
ADP-fossil resources	МЛ	9,02E0	5,76E - 1	7,03E0	1,66E1	3,73E0	1,13E0	MND	0E0	1,41E - 1	2,21E - 1	0E0	- 1,85E0						
Water use ¹⁾	m³e depr.	1,27E - 1	2,24E - 3	2,91E - 1	4,2E - 1	9,33E - 3	2,11E - 2	MND	0E0	5,26E - 4	7,23E - 3	0E0	- 1,72E - 2						

1) GWP = Global Warming Potential; EP = Eutrophication potential; POCP = Photochemical ozone formation; ADP = Abiotic depletion potential. 2) EN 15804+A2 disclaimer for Abiotic depletion and Water use and optional indicators except Particulate matter and lonizing radiation, human health. The results of these environmental impact indicators shall be used with care as the uncertainties on these results are high or as there is limited experienced with the indicator. 3) Required characterisation method and data are in kg P-eq. Multiply by 3,07 to get PO4e.







USE OF NATURAL RESOURCES

Impact category	Unit	A1	A2	A3	A1-A3	A4	A5	B1	B2	В3	B4	B5	В6	В7	C1	C2	C3	C4	D
Renew. PER as energy	MJ	5,33E - 1	7,33E - 3	2,02E0	2,57E0	3,05E - 2	1,33E - 1	MND	0E0	1,78E - 3	2,05E - 2	0E0	- 2E0						
Renew. PER as material	MJ	1,62E0	0E0	4,62E0	6,24E0	0E0	- 4,7E0	MND	0E0	0E0	- 1,54E0	0E0	- 6,52E - 1						
Total use of renew. PER	MJ	2,15E0	7,33E - 3	6,65E0	8,81E0	3,05E - 2	- 4,57E0	MND	0E0	1,78E - 3	- 1,52E0	0E0	- 2,66E0						
Non-re. PER as energy	MJ	7,89E0	5,76E - 1	6,89E0	1,54E1	3,73E0	1,06E0	MND	0E0	1,41E - 1	2,21E - 1	0E0	- 1,8E0						
Non-re. PER as material	MJ	1,14E0	0E0	8,22E - 2	1,22E0	0E0	- 1,38E - 1	MND	0E0	0E0	- 1,08E0	0E0	9,44E - 4						
Total use of non-re. PER	MJ	9,02E0	5,76E - 1	6,97E0	1,66E1	3,73E0	9,26E - 1	MND	0E0	1,41E - 1	- 8,64E - 1	0E0	- 1,8E0						
Secondary materials	kg	2,56E - 1	0E0	4,42E - 5	2,56E - 1	0E0	1,28E - 2	MND	0E0	0E0	0E0	0E0	1,19E - 3						
Renew. secondary fuels	MJ	0E0	0E0	0E0	0E0	0E0	0E0	MND	0E0	0E0	0E0	0E0	0E0						
Non-ren. secondary fuels	MJ	0E0	0E0	0E0	0E0	0E0	0E0	MND	0E0	0E0	0E0	0E0	0E0						
Use of net fresh water	m3	2,53E - 3	1,13E - 4	4,4E - 3	7,05E - 3	4,56E - 4	4,5E - 4	MND	0E0	2,94E - 5	2,26E - 4	0E0	- 4,45E - 4						

⁶⁾ PER = Primary energy resources

END OF LIFE – WASTE

Impact category	Unit	A1	A2	А3	A1-A3	A4	A5	B1	B2	В3	B4	B5	В6	В7	C1	C2	C3	C4	D
Hazardous waste	kg	2,46E - 2	6,68E - 4	3,43E - 2	5,96E - 2	4,18E - 3	4,29E - 3	MND	0E0	1,37E - 4	0E0	0E0	- 1,08E - 2						
Non-hazardous waste	kg	7,53E - 1	5,4E - 2	1,4E0	2,2E0	1,4E - 1	3,4E - 1	MND	0E0	1,52E - 2	0E0	0E0	- 3,36E - 1						
Radioactive waste	kg	3,9E - 5	3,88E - 6	1,56E - 5	5,85E - 5	2,6E - 5	4,77E - 6	MND	0E0	9,7E - 7	0E0	0E0	- 7,74E - 6						







END OF LIFE – OUTPUT FLOWS

Impact category	Unit	A1	A2	А3	A1-A3	A4	A5	B1	B2	В3	B4	B5	В6	B7	C1	C2	C3	C4	D
Components for re-use	kg	0E0	0E0	0E0	0E0	0E0	0E0	MND	0E0	0E0	0E0	0E0	0E0						
Materials for recycling	kg	0E0	0E0	1E - 1	1E - 1	0E0	2,05E -	MND	0E0	0E0	1,8E0	0E0	0E0						
Materials for energy rec	kg	0E0	0E0	0E0	0E0	0E0	0E0	MND	0E0	0E0	0E0	0E0	0E0						
Exported energy	MJ	0E0	0E0	0E0	0E0	0E0	1,82E0	MND	0E0	0E0	1,9E - 1	0E0	0E0						

ENVIRONMENTAL IMPACTS – GWP-GHG - THE INTERNATIONAL EPD SYSTEM

Imp	act category	Unit	A1	A2	A3	A1-A3	Α4	A5	B1	B2	В3	B4	B5	B6	B7		C2	C3	C4	D
GWP	P-GHG	kg CO2e	4,89E - 1	3,8E - 2	5,84E - 1	1,11E0	2,79E - 1	8,19E - 2	MND	0E0	9,09E - 3	6,79E - 2	0E0	- 1,48E - 1						

This indicator includes all greenhouse gases excluding biogenic carbon dioxide uptake and emissions and biogenic carbon stored in the product as defined by IPCC AR 5 (IPCC 2013) This indicator Is almost equal to the GWP indicator originally defined in EN 15804:2012+A1:2013.





SCENARIO DOCUMENTATION

Manufacturing energy scenario documentation

Scenario parameter	Value
Electricity data source and quality	LCA study for country specific
	electricity mixes based on IEA,
	OneClickLCA 2023
Electricity CO ₂ e / kWh	0.81
District heating data source and quality	LCA study for Reference product:
	heat, district or industrial,
	other than natural gas.
	Ecoinvent, year: 2019
District heating CO₂e / kWh	0.12



BIBLIOGRAPHY

ISO 14025:2010 Environmental labels and declarations – Type III environmental declarations. Principles and procedures.

ISO 14040:2006 Environmental management. Life cycle assessment. Principles and frameworks.

ISO 14044:2006 Environmental management. Life cycle assessment. Requirements and guidelines.

Ecoinvent database v3.6 (2019) and One Click LCA database.

EN 15804:2012 +A2:2019/AC:2021 Sustainability in construction works – Environmental product declarations – Core rules for the product category of construction products.

Int'l EPD System PCR 2019:14 Construction products, version 1.2.5 (01.11.2022)

Wood-polymer composite (WPC) products LCA background report 27.03.2023









ABOUT THE MANUFACTURER

Xuancheng Fumeida New Materials Co., LTD (brand:Forestar) is a Chinese WPC manufacturer of production system that designed for both household decoration and commercial buildings.

As a leading plastics recycler and producer of green composite, we manufacture in an energy efficient way, virtually waste-free production process.

Additionally, we have established Forestar Industry Design Center by developing partnership with domestic universities and the Rococo Industry Design Group. Just as our name shows, we are leading our industry towards better designs, quality, products as well as customer experiences. We believe we can become "Your lifelong WPC partner".

EPD AUTHOR AND CONTRIBUTORS

Manufacturer	woodpanelwalls						
EPD author	Shuting Fan, Intertek						
EPD verifier	Elisabet Amat, GREENIZE						
EPD program operator	The International EPD System						
Background data	This EPD is based on Ecoinvent 3.6 (cut-off) and One Click LCA databases.						
LCA software	The LCA and EPD have been created using One Click LCA Pre-Verified EPD Generator for Construction products						





WOOD PANEL WALL USA

VERIFICATION STATEMENT

VERIFICATION PROCESS FOR THIS EPD

This EPD has been verified in accordance with ISO 14025 by an independent, third-party verifier by reviewing results, documents and compliancy with EN 15804, ISO 14025 and ISO 14040/14044, following the process and checklists of the program operator for:

- This Environmental Product Declaration
- The Life-Cycle Assessment used in this EPD
- The background report (project report) for this EPD

Why does verification transparency matter? Read more online.

VERIFICATION OVERVIEW

Following independent third party has verified this specific EPD:

EPD verification information	Answer
Independent EPD verifier	Elisabet Amat, GREENIZE
EPD verification started on	2023-05-17
EPD verification completed on	2023-06-20
Supply-chain specific data %	>90%
Approver of the EPD verifier	The International EPD System

Author & tool verification	Answer
EPD author	Shuting Fan, Intertek
EPD author training completion	2022-11-04
EPD Generator module	Construction products
Independent software verifier	Ugo Pretato, Studio Fieschi & soci
Software verification date	2021-05-11

THIRD-PARTY VERIFICATION STATEMENT

I hereby confirm that, following detailed examination, I have not established any relevant deviations by the studied Environmental Product Declaration (EPD), its LCA and project report, in terms of

- the data collected and used in the LCA calculations,
- the way the LCA-based calculations have been carried out,
- the presentation of environmental data in the EPD, and
- other additional environmental information, as present

with respect to the procedural and methodological requirements in ISO 14025:2010 and EN 15804:2012 +A2:2019/AC:2021.

I confirm that the company-specific data has been examined as regards plausibility and consistency; the declaration owner is responsible for its factual integrity and legal compliance.

I confirm that I have sufficient knowledge and experience of construction products, this specific product category, the construction industry, relevant standards, and the geographical area of the EPD to carry out this verification.

I confirm my independence in my role as verifier; I have not been involved in the execution of the LCA or in the development of the declaration and have no conflicts of interest regarding this verification.

Elisabet Amat









ANNEX 1: ENVIRONMENTAL IMPACTS - EN 15804+A1, CML / ISO 21930

Impact category	Unit	A1	A2	А3	A1-A3	A4	A5	B1	B2	В3	B4	B5	В6	B7	C1	C2	C3	C4	D
Global Warming Pot.	kg CO₂e	4,76E - 1	3,77E - 2	5,8E - 1	1,09E0	2,77E - 1	8,35E - 2	MND	0E0	9,01E - 3	6,73E - 2	0E0	- 1,45E - 1						
Ozone depletion Pot.	kg CFC ₋₁₁ e	6,43E - 8	6,82E - 9	1,12E - 8	8,24E - 8	4,6E - 8	7,43E - 9	MND	0E0	1,7E - 9	8,87E - 10	0E0	- 9,27E - 9						
Acidification	kg SO₂e	1,68E - 3	9,2E - 5	4,87E - 3	6,65E - 3	5,85E - 3	6,61E - 4	MND	0E0	1,85E - 5	8,91E - 5	0E0	- 9,6E - 4						
Eutrophication	kg PO₄³e	7,57E - 4	2E - 5	1,22E - 3	2E - 3	6,62E - 4	3,16E - 4	MND	0E0	3,74E - 6	5,61E - 5	0E0	- 2,7E - 4						
POCP ("smog")	kg C ₂ H ₄ e	1,09E - 4	4,99E - 6	1,9E - 4	3,04E - 4	1,57E - 4	2,52E - 5	MND	0E0	1,17E - 6	3,3E - 6	0E0	- 5,11E - 5						
ADP-elements	kg Sbe	6,56E - 6	8,94E - 7	2,32E - 6	9,78E - 6	2,64E - 6	7,23E - 7	MND	0E0	1,55E - 7	9,68E - 8	0E0	- 4,74E - 7						
ADP-fossil	МЈ	9,02E0	5,76E - 1	7,03E0	1,66E1	3,73E0	1,13E0	MND	0E0	1,41E - 1	2,21E - 1	0E0	- 1,85E0						

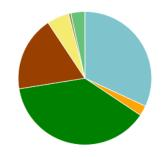


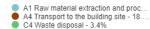


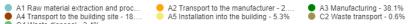


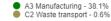
ANNEX 2: LIFE-CYCLE ASSESSMENT RESULT VISUALIZATION

Global Warming Potential fossil kg CO2e - Life-cycle stages







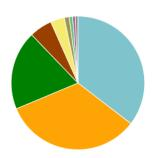








Global Warming Potential fossil kg CO2e - Classifications





Environmental Product Declaration created with One Click LCA



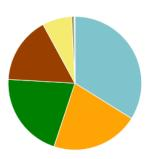
Input mass of a declared unit of tran...
 Energy use (Ecoinvent data) - 1.2%
 Module C2 (Transport during end of I...





Global Warming Potential fossil kg CO2e - Resource types

This is a drilldown chart. Click on the chart to view details



- Electricity 33.9% 38:Waste collection, treatment and d... 37:Sewerage 0.1%
- 20:Manufacture of chemicals and ch...
 16:Manufacture of wood and of prod...
 36:Water collection, treatment and s...
 16:Manufacture of rubber and plastic...
 Localized name missing for resource...